

IHF Trophy Junior Intercontinental Phase Priština (Kosovo)

Semifinal

Match Team Statistics Match No. 9

United States of 36 - 41 Chinese Taipei America

13.4.2019. 15:00
Attendance:
Palace of Youth and Sports

(14 - 21) (22 - 20)

Referees: Mads Hermann (DEN) / Jesper Madsen (DEN)

United States of America

Players					Goa	ls / sh	ots					Atta	ck			Def.		Р	ena	Ities	3	TP
# Surname and name	S	Tot.	%	9m	6m	Wing	7m	FB	Brk.	LD	As.	E7	E2	TF	St.	C7	Blk	YC	2m	RC	вс	IP
1 ZAHOUR Michael																						
3 BENGOZI Asaf		10/15	67	3/6	3/3	1/2	3/4							2					1			
4 BALTAGI Elyes		7/12	58	2/3	2/3	2/5		1/1			1	1	1	1								
5 AMITOVIC Amar		10/16	63	1/2	8/12				1/2			2	3	1								
7 HAMM Aaron																						
8 KOURY Austin		1/1	100		1/1									1								
9 DOBRANI Giona		1/3	33	1/3							3		2	4								
10 WHEELER Sebastian		3/6	50	1/3	1/2				1/1		3			4		2			1			
11 ZARIKOS Nikolas																						
13 STROMBERG Jonas		1/1	100		1/1																	
14 KENNEDY William		2/4	50	1/2	1/2						2											
15 RIETZ Zachary													1		1	2			1			
16 BABIC Marko		1/1	100	1/1														1				
21 INGRAM Rene																						
Team / bench																		1				
UKUPNO		36/59	61	10/20	17/24	3/7	3/4	1/1	2/3	0/0	9	3	7	13	1	4	0	2	3	0	0	

Goalkeepers				Sa	ives / s	hots			
#. Surname and name	Tot.	%	9m	6m	Wing	7m	FB	Brk.	LD
1 ZAHOUR Michael	0/3	0	0/2	0/1					
21 INGRAM Rene	21/58	36	8/15	4/19	3/11	1/3	2/5	3/5	
TOTAL	21/61	34	8/17	4/20	3/11	1/3	2/5	3/5	0/0

Coach: Julio Sainz

Number of attacks: 63, Efficiency: 57%, Average Duration: 29,9 seconds

Attack by type of defense

	Shots	9m	6m	Wing	TF	E7	E2
On def. 6-0	4/7	2/3	0/1	0/1	6	0	0
On def. 5-1	3/6	1/2	1/2	1/1	1	1	2
On def. 4-2	3/6	1/2	2/4	0/0	0	0	1
On def. 3-3	22/35	6/13	14/17	2/5	6	2	4
Fastbreak	1/1				0	0	0

Attack with goalkeeper out

		Atta	Reaction				
	Att.	Eff.	Shots	TF	FB	LD	Tot.
GK out (7 on 6)	3	0%	0/2	2	1/1	0/0	1/1
GK in	60	60%	36/57	11	3/5	0/1	3/6

GK out attack is counted if one part or whole attack was GK out

Attack with player superiority/minority

		Atta	Reaction				
	Att.	Eff.	Shots	TF	FB	LD	Tot.
Superiority +2	2	100%	2/2	0	0/0	0/0	0/0
Superiority +1	6	83%	5/8	1	0/0	0/0	0/0
Normal	39	62%	24/36	6	1/3	0/0	1/3
Minority -1	6	33%	2/5	2	2/2	0/0	2/2

Player superiority counted at the end of attack (in case it changes during attack)

Defense by type

•	<i>-</i> .						
	Total	9m	6m	Wing	Stl.	C7	2m
Def. 6-0	9/14	4/7	3/5	1/1	0	0	1
Def. 5-1	5/13	1/4	3/4	1/4	0	2	1
Def. 4-2	9/13	1/2	4/5	4/6	0	0	0
Def. 3-3	12/16	3/5	6/6	2/2	1	2	1
Fastbreak	4/6				0	0	0

Defense with opponent goalkeeper out

		Atta	Reaction				
	Att.	Eff.	Shots	TF	FB	LD	Tot.
GK in	63	65%	41/66	7	1/1	0/0	1/1

Defense with player superiority/minority

		Atta	Reaction				
	Att.	Eff.	Shots	TF	FB	LD	Tot.
Minority -1	5	60%	3/6	0	0/0	0/0	0/0
Normal	40	65%	26/39	6	1/1	0/0	1/1
Superiority +1	7	71%	5/10	0	0/0	0/0	0/0
Superiority +2	1	100%	1/2	0	0/0	0/0	0/0

Wng. Wing shooting Jersey number Tot. Total shooting 6m (line) shooting 9m 9m shooting Fastbreak sh. 7m 7m penalty sh. Brk. Breakthrough sh. LD Long distance sh. As. Assists **E7** Eearned 7m pen. TF Technical Faults St. Steals 2m punishments C7. Committed 7m Yellow cards Blocks Eearned 2m pun. Red cards Blue cards Starting Line-up



IHF Trophy Junior Intercontinental Phase Priština (Kosovo)

Semifinal

Match Team Statistics Match No. 9

United States of 36 - 41 Chinese Taipei **America**

13.4.2019. 15:00 Attendance:

(14 - 21)(22 - 20)

Palace of Youth and Sports


Referees: Mads Hermann (DEN) / Jesper Madsen (DEN)

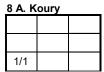
Shot distribution by player

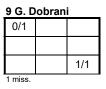
3 A. Bengozi						
3/3	2/2	3/4				
	0/1	1/1				
2 nost 1	miss 1/1	loh				

4 E. B	altagi	
	0/3	
1/1		1/1
2/2	1/1	2/2
2 nost		

5 A. Amitovic							
0/2	4/4						
	2/3						









11 N. Z	arikos	

13 J. Stromberg								
1/1								

14 W. Kennedy									
1/1		1/1							
	0/1	0/1							

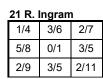
15 Z. Rietz									

16 M. Babic								
		1/1						

TOTAL										
6/9	2/7	10/11								
2/3		2/2								
6/6 1/3 6/8										
5 post 4 miss. 1/1 lob										

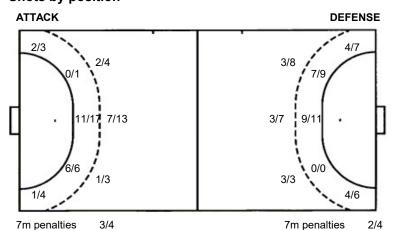
Saves distribution goalkeepers

1 M. Zahour								
		0/2						
0/1								



TOTAL									
1/4	3/6	2/7							
5/8	0/1	3/7							
2/10	3/5	2/11							

Shots by position



Shooting statistics

Position	Goals	Sav.	Miss.	Post	Blk.	Total	%
Back (9m)	10	4	4	2	0	20	50
Line (6m)	17	5	0	2	0	24	71
Wing	3	3	0	1	0	7	43
7m penalties	3	1	0	0	0	4	75
Fastbreak	1	0	0	0	0	1	100
Breakthrough	2	1	0	0	0	3	67
Total	36	14	4	5	0	59	61

Fastbreak

Long dist.

Breakthrough

1/1

2/3

Fastbreak

Long dist.

Breakthrough

4/6

2/5



IHF Trophy Junior Intercontinental Phase Priština (Kosovo)

Semifinal

Match Team Statistics Match No. 9

United States of 36 - 41 Chinese Taipei America

13.4.2019. 15:00
Attendance:
Palace of Youth and Sports

(14 - 21) (22 - 20)

Referees: Mads Hermann (DEN) / Jesper Madsen (DEN)

Chinese Taipei

Players				Goa	ls / sh	ots					Atta	ck			Def.		F	ena	lties	TE	
# Surname and name	S Tot.	%	9m	6m	Wing	7m	FB	Brk.	LD	As.	E7	E2	TF	St.	C7	Blk	YC	2m	RC B	<u>┌</u> ''	٦
5 CHI-HSUAN Hsieh	8/13	62	2/4	2/3	1/2	2/3	1/1			3	2	1	2		1			1			
12 PO-HSIANG Chuang	0/1	0							0/1												
13 LAI Hung-Sheng	5/8	63	1/3	3/4	1/1					2	1	1	1					1			
14 JOU Ting-Yue	9/13	69	0/2	4/5	3/4		1/1	1/1					2								
15 PENG-WEI Wu	0/2	0	0/1					0/1							1						
17 JIANG Srao-Yong	1/1	100		1/1																	
21 LI Ze-Si	5/8	63	2/3	2/3			0/1	1/1		1		1	1					1			
24 LIU Chang-Yu	0/2	0			0/1		0/1							1							
32 CHI-KAI Chiu																		1			
46 SHIN-HUNG Chen	8/13	62	4/5	3/3	0/1	0/1	1/1	0/2		1	1		1	1	1			1			
59 TSAI Suao-Tzu	3/3	100			3/3																
77 HSI-SHING Ting	2/3	67		1/1	0/1		1/1								1		1				
87 WANG Yen-Chun																					
98 GUAN-RU Chen																					
Team / bench																					
UKUPNO	41/6	7 61	9/18	16/20	8/13	2/4	4/6	2/5	0/1	7	4	3	7	2	4	0	1	5	0	0	

	Goalkeepers	Saves / shots								
#.	Surname and name	Tot.	%	9m	6m	Wing	7m	FB	Brk.	LD
12	PO-HSIANG Chuang	14/50	28	4/14	5/22	3/6	1/4	0/1	1/3	
98	GUAN-RU Chen									
	TOTAL	14/50	28	4/14	5/22	3/6	1/4	2/1	1/3	0/0

Coach: Su Ta Chin

Number of attacks: 63, Efficiency: 65%, Average Duration: 27,3 seconds

Attack by type of defense

	Shots	9m	6m	Wing	TF	E7	E2
On def. 6-0	9/14	4/7	3/5	1/1	0	0	1
On def. 5-1	5/13	1/4	3/4	1/4	6	2	2
On def. 4-2	9/13	1/2	4/5	4/6	0	0	0
On def. 3-3	12/16	3/5	6/6	2/2	1	2	0
Fastbreak	4/6				0	0	0

Attack with goalkeeper out

	Attack Reaction Att. Eff. Shots TF FB LD To									
	Att.	Eff.	Shots	TF	FB	Tot.				
GK in	63	65%	41/66	7	1/1	0/0	1/1			

GK out attack is counted if one part or whole attack was GK out Attack with player superiority/minority

		Attack			Reaction		
	Att.	Eff.	Shots	TF	FB	LD	Tot.
Superiority +1	5	60%	3/6	0	0/0	0/0	0/0
Normal	40	65%	26/39	6	1/1	0/0	1/1
Minority -1	7	71%	5/10	0	0/0	0/0	0/0
Minority -2	1	100%	1/2	0	0/0	0/0	0/0

Player superiority counted at the end of attack (in case it changes during attack)

Defense by type

	Total	9m	6m	Wing	Stl.	C7	2m
Def. 6-0	4/7	2/3	0/1	0/1	0	0	0
Def. 5-1	3/6	1/2	1/2	1/1	1	1	1
Def. 4-2	3/6	1/2	2/4	0/0	1	1	0
Def. 3-3	22/35	6/13	14/17	2/5	0	2	4
Fastbreak	1/1				0	0	0

Defense with opponent goalkeeper out

	Attack			Reaction			
	Att.	Eff.	Shots	TF	FB	LD	Tot.
GK out (7 on 6)	3	0%	0/2	2	1/1	0/0	1/1
GK in	60	60%	36/57	11	3/5	0/1	3/6

Defense with player superiority/minority

Describe with player caperiorityerity								
		Attack				Reaction		
	Att.	Eff.	Shots	TF	FB	LD	Tot.	
Minority -2	2	100%	2/2	0	0/0	0/0	0/0	
Minority -1	6	83%	5/8	1	0/0	0/0	0/0	
Normal	39	62%	24/36	6	1/3	0/0	1/3	
Superiority +1	6	33%	2/5	2	2/2	0/0	2/2	

Jersey number Tot. Total shooting 6m (line) shooting 9m 9m shooting Wng. Wing shooting Fastbreak sh. 7m 7m penalty sh. Brk. Breakthrough sh. LD Long distance sh. As. Assists **E7** Eearned 7m pen. TF Technical Faults St. Steals 2m punishments C7. Committed 7m Yellow cards Blue cards Blocks Eearned 2m pun. Red cards Starting Line-up



IHF Trophy Junior Intercontinental Phase Priština (Kosovo)

Semifinal

Match Team Statistics Match No. 9

United States of 36 - 41 Chinese Taipei **America**

13.4.2019. 15:00 Attendance:

(14 - 21)(22 - 20)

Palace of Youth and Sports

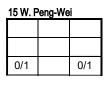
Referees: Mads Hermann (DEN) / Jesper Madsen (DEN)

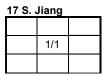
Shot distribution by player

5 H. Chi-Hsuan				
1/2	1/1	1/2		
		1/2		
0/1		2/2		
1 miss 2	/2 loh	-		

13 H.	Lai	
1/1	0/1	
1/3		
1/1		1/1
1/1 lob		







21 Z. Li					
	0/1	1/1			
0/1					
3/3	1/2				


24 C.	24 C. Liu				
0/1		0/1			

32 C. Chi-Kai				

16 C. Shin-Hung				
1/1	0/1	1/1		
		1/2		
2/2	0/1	3/4		
1 miss.				

59 S. Tsai					
	2/2	1/1			

77 T. Hsi-Shing				
		1/1		
	1/1			
1 post				



٠	TOTAL					
Ī	3/4	3/6	5/7			
Ī	3/8	1/1	4/7			
Ī	8/10	2/5	9/11			
-	1 post 3 miss. 3/3 lob					

Saves distribution goalkeepers

12 C. Po-Hsiang				
3/9	5/7 1/11			
1/3		0/2		
0/6	2/3	2/8		

98 C. Guan-Ru				

TOTAL					
3/9	5/7	1/11			
1/3		0/2			
0/6	2/3	2/8			

Shots by position

ATTACK DEFENSE 4/6 1/3 6/6 7/13 11/17 2/4 2/3 4/7

7m penalties	2/4	7m penalties
Fastbreak	4/6	Fastbreak
Breakthrough	2/5	Breakthrough
Long dist.	0/1	Long dist.

Shooting statistics

Position	Goals	Sav.	Miss.	Post	Blk.	Total	%
Back (9m)	9	8	1	0	0	18	50
Line (6m)	16	4	0	0	0	20	80
Wing	8	3	1	1	0	13	62
7m penalties	2	1	1	0	0	4	50
Fastbreak	4	2	0	0	0	6	67
Breakthrough	2	3	0	0	0	5	40
Total	41	21	3	1	0	66	62

3/4 1/1

2/3 0/0