

IHF Trophy Junior Intercontinental Phase Priština (Kosovo)

Placement Match 5-6

Match Team Statistics Match No. 7

Nigeria 37 - 21 Australia

(20 - 9) (17 - 12)

13.4.2019. 16:00 Attendance: 45

1st of October

Referees: Yu Liu (CHN) / Xiang Xu (CHN)

Nigeria

Players					Goa	als / sh	ots					Atta	ck			Def.		F	ena	alties		TP
# Surname and name	S	Tot.	%	9m	6m	Wing	7m	FB	Brk.	LD	As.	E7	E2	TF	St.	C7	Blk	YC	2m	RC E	C	IP
2 MOHAMMED D. Abdullahi	S	5/8	63	2/4				1/1	2/3		4	1		3	2	2		1			-	45:40
3 DELE Kelvin Gbenga		0/1	0				0/1															18:20
4 OWOLABI Ibrahim Adio		3/3	100	1/1				2/2			1								1		Π.	16:10
5 MOHAMMED Alhaji Alfa	S	2/4	50			1/2		1/2						3	2						Τ;	31:53
7 MOHAMMED Anas	S	2/7	29		0/1	2/4	0/1	0/1			2			1							;	50:45
8 SAMUEL Olufemi	S	2/2	100	1/1					1/1		1			1							Τ;	37:18
10 COLE Gbenga Tobi		4/6	67	2/4				1/1	1/1												Π.	17:19
11 ATABOH Abdullahi		8/11	73	5/6		2/3		0/1	1/1			1									-	44:56
12 AGADA Anthony Ngbede	S	1/2	50	0/1	1/1								1	1					1		7	33:48
14 SULAIMAN Usman	S	5/7	71	0/1	2/2			3/3	0/1						2							26:35
17 GBAWUAN Joseph		4/9	44	2/6	1/1				1/2		1			1		1			1			29:10
18 ROTIBI Victor Gbenga		1/1	100					1/1						1			1					23:10
19 TERRUMUN Serumun Ezekiel																						8:17
33 SOLOMON Michael Agbaji	S																				7	36:39
Team / bench																						
UKUPNO		37/61	61	13/24	4/5	5/9	0/2	9/12	6/9	0/0	9	2	1	11	6	3	1	1	3	0	0	

	Goalkeepers	Saves / shots									
#.	Surname and name	Tot.	%	9m	6m	Wing	7m	FB	Brk.	TD	
19	TERRUMUN Serumun Ezekiel	3/7	43	2/4	1/2		0/1				
33	SOLOMON Michael Agbaji	15/32	47	13/20	0/3	2/5	0/2		0/2		
	TOTAL	18/39	46	15/24	1/5	2/5	0/3	0/0	0/2	0/0	

Coach: Ferdinand Wisdom Emeana

Number of attacks: 67, Efficiency: 55%, Average Duration: 30,2 seconds

Attack by type of defense

	Shots	9m	6m	Wing	TF	E7	E2
On def. 6-0	27/46	13/24	4/5	4/8	10	2	1
On def. 5-1	1/1	0/0	0/0	1/1	1	0	0
Fastbreak	9/12				0	0	0

Attack with goalkeeper out

		Atta	Reaction				
	Att.	Eff.	Shots	TF	FB	LD	Tot.
GK in	67	55%	37/61	11	0/0	0/0	0/0

GK out attack is counted if one part or whole attack was GK out

Attack with player superiority/minority

		Atta	Reaction				
	Att.	Eff.	Shots	TF	FB	LD	Tot.
Superiority +1	1	0%	0/1	0	0/0	0/0	0/0
Normal	49	55%	27/44	8	0/0	0/0	0/0
Minority -1	6	67%	4/6	1	0/0	0/0	0/0

Player superiority counted at the end of attack (in case it changes during attack)

Defense by type

	Total	9m	6m	Wing	Stl.	C7	2m
Def. 6-0	18/40	9/27	4/5	3/5	6	3	3
Def. 5-1	0/1	0/1	0/0	0/0	0	0	0
Fastbreak	0/0				0	0	0

Defense with opponent goalkeeper out

		Atta	Reaction				
	Att.	Eff.	Shots	TF	FB	LD	Tot.
GK out (7 on 6)	1	0%	0/1	0	0/0	0/0	0/0
GK in	67	31%	21/43	23	9/12	0/0	9/12

Defense with player superiority/minority

		Atta	Reaction				
	Att.	Eff.	Shots	TF	FB	LD	Tot.
Minority -1	6	17%	1/6	1	0/0	0/0	0/0
Normal	51	33%	17/32	18	9/12	0/0	9/12
Superiority +1	1	0%	0/0	0	0/0	0/0	0/0

Jersey number Tot. Total shooting 6m (line) shooting 9m 9m shooting Wng. Wing shooting Fastbreak sh. 7m 7m penalty sh. Brk. Breakthrough sh. LD Long distance sh. As. Assists **E7** Eearned 7m pen. TF Technical Faults St. Steals 2m punishments C7. Committed 7m Yellow cards Blocks Eearned 2m pun. Red cards Blue cards Starting Line-up



IHF Trophy Junior Intercontinental Phase Priština (Kosovo)

Placement Match 5-6

Match Team Statistics Match No. 7

Nigeria 37 - 21 Australia

(20 - 9) (17 - 12)

13.4.2019. 16:00 Attendance: 45

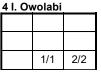
1st of October

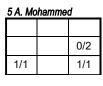
Referees: Yu Liu (CHN) / Xiang Xu (CHN)

Shot distribution by player

2 D. Mohammed							
1/1							
1/1							
1/2	1/1	1/1					
1 post 1 miss.							

3 K. Dele									
	0/1								



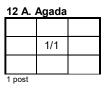


7 A. Mohammed							
1/1							
1/3							
	0/1	0/1					
1 post							

8 O. Samuel							
1/1		1/1					

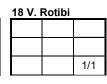
10 G.	Cole	
		1/1
1/2		
1/1	1/1	
1 miss.		

11 A.	11 A. Ataboh										
1/1											
1/3	1/1	2/2									
2/2		1/2									



14 U. Sulaiman								
1/2		2/3						
	2/2							

17 J. G	bawuan	
0/1	1/1	
	1/1	2/2
1 post 1	miss 2 h	lock



TOTA	L										
2/3	2/3	1/1									
6/12	3/3	7/10									
5/6	5/6 5/6 6/8										
4 post 3	miss 2 h	lock									

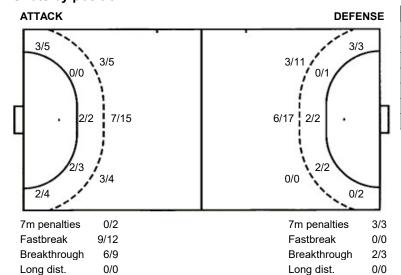
Saves distribution goalkeepers

19 S.	Terrun	านท
1/1		
1/1		0/3
1/2		

33 M. Solomon										
1/2	2/3	3/4								
1/3	2/2	4/7								
1/3	0/4	1/4								

	TOTA	L	
I	2/3	2/3	3/4
I	2/4	2/2	4/10
I	2/5	0/4	1/4

Shots by position



Shooting statistics

Position	Goals	Sav.	Miss.	Post	Blk.	Total	%
Back (9m)	13	5	2	2	2	24	54
Line (6m)	4	1	0	0	0	5	80
Wing	5	3	0	1	0	9	56
7m penalties	0	2	0	0	0	2	0
Fastbreak	9	3	0	0	0	12	75
Breakthrough	6	1	1	1	0	9	67
Total	37	15	3	4	2	61	61



IHF Trophy Junior Intercontinental Phase Priština (Kosovo)

Placement Match 5-6

Match Team Statistics Match No. 7

Nigeria 37 - 21 Australia

(20 - 9) (17 - 12)

13.4.2019. 16:00 Attendance: 45

1st of October

Referees: Yu Liu (CHN) / Xiang Xu (CHN)

Australia

Players					Goa	als / sh	ots					Atta	ck			Def.		F	ena	alties		TP
# Surname and name	S	Tot.	%	9m	6m	Wing	7m	FB	Brk.	LD	As.	E7	E2	TF	St.	C7	Blk	YC	2m	RC E	С	IP
1 MCCOURT Bjoern																						19:07
7 GILLESPIE Adam																						20:36
9 LANGENBERG Hamish	S	0/1	0	0/1							1			5								30:20
10 PELED David	S	0/2	0			0/2								1							,	55:25
11 LAUTZ Thiemo		1/2	50		1/2									1								3:24
14 LANGENBERG Jackson														4								21:28
16 GOERGES Henrik	S																					35:22
17 BURGOYNE Benjamin		3/6	50	2/5					1/1				1	2								15:20
18 PROKIC Pavle	S	2/2	100		1/1				1/1			1		3								28:19
20 LJUNGBERG Jake	S	4/11	36	1/7			3/3		0/1		4	2	1	3		1		1	1		•	45:28
21 MCCOURT Liam	S	3/9	33	3/9									1								•	42:12
24 BETHUNE Scott		3/6	50	3/6										2			2					14:11
27 KAMBOURIS Isaac		2/2	100		2/2											1					,	32:35
30 YATES James	S	3/3	100			3/3								2								56:13
Team / bench																						
UKUPNO		21/44	48	9/28	4/5	3/5	3/3	0/0	2/3	0/0	5	3	3	23	0	2	2	1	1	0	0	

	Goalkeepers	Saves / shots									
#. 3	Surname and name	Tot.	%	9m	6m	Wing	7m	FB	Brk.	LD	
1 1	MCCOURT Bjoern	3/14	21	1/6	0/1		1/1	1/5	0/1		
16	GOERGES Henrik	12/38	32	4/12	1/4	3/8	1/1	2/7	1/6		
	TOTAL	15/52	29	5/18	1/5	3/8	2/2	3/12	1/7	0/0	

Coach: Ricki Lyngsoe

Number of attacks: 68, Efficiency: 31%, Average Duration: 23,2 seconds

Attack by type of defense

	Shots	9m	6m	Wing	TF	E7	E2
On def. 6-0	18/40	9/27	4/5	3/5	20	3	3
On def. 5-1	0/1	0/1	0/0	0/0	3	0	0
Fastbreak	0/0				0	0	0

Attack with goalkeeper out

	Attack			Reaction			
	Att.	Eff.	Shots	TF	FB	LD	Tot.
GK out (7 on 6)	1	0%	0/1	0	0/0	0/0	0/0
GK in	67	31%	21/43	23	9/12	0/0	9/12

GK out attack is counted if one part or whole attack was GK out

Attack with player superiority/minority

		Attack				Reaction		
	Att.	Eff.	Shots	TF	FB	LD	Tot.	
Superiority +1	6	17%	1/6	1	0/0	0/0	0/0	
Normal	51	33%	17/32	18	9/12	0/0	9/12	
Minority -1	1	0%	0/0	0	0/0	0/0	0/0	

Player superiority counted at the end of attack (in case it changes during attack)

Defense by type

	Total	9m	6m	Wing	Stl.	C7	2m
Def. 6-0	27/46	13/24	4/5	4/8	0	2	1
Def. 5-1	1/1	0/0	0/0	1/1	0	0	0
Fastbreak	9/12				0	0	0

Defense with opponent goalkeeper out

	Attack			Reaction			
	Att.	Eff.	Shots	TF	FB	LD	Tot.
GK in	67	55%	37/61	11	0/0	0/0	0/0

Defense with player superiority/minority

	Attack			Reaction			
	Att.	Eff.	Shots	TF	FB	LD	Tot.
Minority -1	1	0%	0/1	0	0/0	0/0	0/0
Normal	49	55%	27/44	8	0/0	0/0	0/0
Superiority +1	6	67%	4/6	1	0/0	0/0	0/0

Wng. Wing shooting Jersey number Tot. Total shooting 6m (line) shooting 9m 9m shooting Fastbreak sh. 7m 7m penalty sh. Brk. Breakthrough sh. LD Long distance sh. As. Assists **E7** Eearned 7m pen. TF Technical Faults St. Steals 2m punishments C7. Committed 7m Yellow cards Red cards Blocks Eearned 2m pun. Blue cards Starting Line-up



IHF Trophy Junior Intercontinental Phase Priština (Kosovo)

Placement Match 5-6

Match Team Statistics Match No. 7

Nigeria 37 - 21 Australia


(20 - 9) (17 - 12)


13.4.2019. 16:00 Attendance: 45 1st of October


Referees: Yu Liu (CHN) / Xiang Xu (CHN) Shot distribution by player

7 A. Gillespie				

9 H. Langenberg			
		0/1	







17 B. Burgoyne				
1/2				
		1/1		
	1/1			
1 post 1 miss.				

 18 P. Prokic					
	1/1				
		1/1			

20 J. Ljungberg					
0/1	0/1	1/2			
	0/1	1/3			
	1/1	1/1			
1 post					

21 L. Mccourt					
	0/1				
1/2	0/1				
2/3		0/1			
1 block	-				

24 S. Bethune				
		0/1		
		2/2		
1/2				
1 miss.				

27 I. Kambouris			
	2/2		

30 J. Yates				
1/1				
		2/2		

TOTAL				
1/3	1/3	1/4		
2/4	0/2	6/10		
3/5 4/4		3/4		
2 nost 2 miss 1 block				

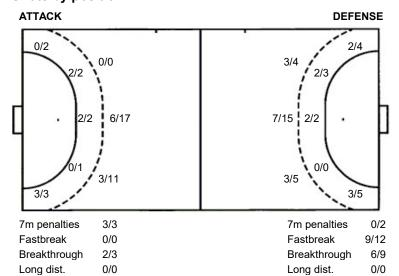
Saves distribution goalkeepers

1 B. Mccourt			
	1/1		
1/2	0/2	0/2	
	0/1	1/6	

16 H. Goerges					
1/3	0/2	0/1			
5/10	0/1	3/8			
1/6	1/5	1/2			

TOTAL				
1/3	1/3	0/1		
6/12	0/3	3/10		
1/6	1/6	2/8		

Shots by position



Shooting statistics

Position	Goals	Sav.	Miss.	Post	Blk.	Total	%
Back (9m)	9	15	2	1	1	28	32
Line (6m)	4	1	0	0	0	5	80
Wing	3	2	0	0	0	5	60
7m penalties	3	0	0	0	0	3	100
Fastbreak	0	0	0	0	0	0	0
Breakthrough	2	0	0	1	0	3	67
Total	21	18	2	2	1	44	48