

Super Globe Qatar (Doha)

Placement Match 5-8



Match Team Statistics Match No. 6

Sydney Uni 18 - 38 Taubate

(12 - 16) (6 - 22)

17.10.2018. 15:00 Attendance: 300 Duhail Sports Hall

Referees: Robert Schulze (GER) / Tobias Tonnies (GER)

Sydney Uni

Igraei					Goa	ls / sh	ots					Atta	ck		ı	Def.		P	ena	alties		TP
# Surname and name	S	Tot.	%	9m	6m	Wing	7m	FB	Brk.	LD	As.	E7	E2	TF	St.	C7	Blk	YC	2m	RC B	С	IP
1 RITSCHEL Matthias	S																				T:	24:21
2 ROBY Yann	S	1/2	50	1/2										2								17:44
3 HAON Jean- Philippe		1/3	33		0/1	0/1				1/1				1		1			1			27:20
5 VALENZUELA Alfredo		3/3	100		3/3																1	22:27
7 ANDRE Thomas		0/2	0	0/1		0/1								2		1			1		- 1	35:38
9 FAURSCHOU Silas		2/5	40	2/4					0/1			1		1					1		-	40:54
10 SANCHO Vicente	S	2/3	67			0/1		2/2														36:21
11 MEHDIZADEH Ali	S	0/4	0	0/4									1	4		1		1				18:41
17 DENIAULT Remy														1		1						18:30
18 VECTEN Gautier	S	3/3	100		3/3									1				1	1			37:39
	S	3/5	60		0/1		2/3	1/1			1	1									T:	31:14
23 PERRONNEAU Jordan	S	2/5	40	2/4					0/1		2			2					2			38:09
25 TRAVERSO Sebastien																					T:	20:48
27 OLIVEIRA Felipe														1		1			1			9:42
28 TAKKEN Maikel																					T:	24:58
29 LEPETIT Maxime		1/1	100	1/1								1		1								15:34
Team / bench																		1				
UKUPNO		18/36	50	6/16	6/8	0/3	2/3	3/3	0/2	1/1	3	3	1	16	0	5	0	3	7	0	0	

Goalkeepers				Sa	ives / s	hots			
#. Surname and name	Tot.	%	9m	6m	Wing	7m	FB	Brk.	LD
1 RITSCHEL Matthias	2/18	11	1/2	0/2	0/4	0/3	0/5	1/2	
28 TAKKEN Maikel	5/26	19	3/10	0/4	1/5	1/3	0/2	0/2	
TOTAL	7/44	16	4/12	0/6	1/9	1/6	0/7	1/4	0/0

Coach: Michael Roth

Number of attacks: 56, Efficiency: 32%, Average Duration: 34,9 seconds

Attack by type of defense

	Shots	9m	6m	Wing	TF	E7	E2
On def. 6-0	10/27	5/15	5/7	0/3	15	2	1
On def. 5-1	1/1	1/1	0/0	0/0	0	1	0
On def. 4-2	1/1	0/0	1/1	0/0	1	0	0
Fastbreak	3/3				0	0	0

Attack with goalkeeper out

		Atta	ick		R	eactio	n
	Att.	Eff.	Shots	TF	FB	LD	Tot.
GK in	56	32%	18/36	16	8/9	0/0	8/9

GK out attack is counted if one part or whole attack was GK out

Attack with player superiority/minority

		Atta	ack	Reaction				
	Att.	Eff.	Shots	TF	FB	LD	Tot.	
Superiority +1	8	63%	5/5	3	0/0	0/0	0/0	
Normal	22	18%	4/11	7	6/7	0/0	6/7	
Minority -1	8	38%	3/8	1	0/0	0/0	0/0	

Player superiority counted at the end of attack (in case it changes during attack)

Defense by type

•	<i>,</i> .						
	Total	9m	6m	Wing	Stl.	C7	2m
Def. 6-0	3/7	1/3	2/2	0/0	0	2	1
Def. 5-1	19/24	7/10	4/4	6/8	0	3	5
Def. 4-2	2/2	0/0	0/0	2/2	0	0	1
Def. 3-2-1	1/1	0/0	0/0	0/0	0	0	0
Fastbreak	8/9				0	0	0

Defense with opponent goalkeeper out

		Attack				Reaction				
	Att.	Eff.	Shots	TF	FB	LD	Tot.			
GK in	51	71%	36/48	10	3/3	1/1	4/4			

Defense with player superiority/minority

		Atta	Reaction				
	Att.	Eff.	Shots	TF	FB	LD	Tot.
Minority -2	1	100%	1/1	0	0/0	0/0	0/0
Minority -1	9	89%	8/10	1	0/0	0/0	0/0
Normal	22	82%	18/23	2	0/0	0/0	0/0
Superiority +1	6	33%	2/3	2	0/0	1/1	1/1



Super Globe Qatar (Doha)

Placement Match 5-8



Match Team Statistics Match No. 6

Sydney Uni 18 - 38 Taubate

(12 - 16) (6 - 22)


17.10.2018. 15:00 Attendance: 300 Duhail Sports Hall

Referees: Robert Schulze (GER) / Tobias Tonnies (GER)

Shot distribution by player

1 M. Rit	tschel	_2	Y. R	oby
		1	miss.	

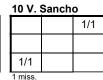




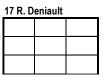
5 A. Va	lenzuela	a	
		1/1	
2/2			

7 T. A	ndre	
0/1		
	0/1	





11 A. Mehdizadeh							
0/1		0/2					
1 block	•						



18 G. Vecten			
		1/1	
1/1			
1/1			

22 T. Szklarski			
1/1			
0/2			
1/1		1/1	

23 J. Perronneau					
2/2 0/1 0/1					
		0/1			

25 S. Traverso			

 27 F. O	liveira	

28 M. Takken			

29 M. L	epetit	
1/1		

TOTAL			
5/7	0/1	3/6	
4/6	0/1	0/1	
3/4	1/1	2/3	
2 nost 3 miss 1 block			

2 post 3 miss. 1 block

Saves distribution goalkeepers

1 M. Ritschel			
0/4		1/1	
0/3		0/1	
1/5		0/3	

28 M. Takken				
0/2	0/2	1/4		
1/4		2/2		
1/6		0/4		

TOTAL				
0/6	0/2	2/5		
1/7		2/3		
2/11		0/7		

Shots by position

ATTACK DEFENSE 0/2 3/3 1/1 3/4 3/5 4/11 5/9 2/2 0/0 5/7 0/1 7m penalties 2/3 7m penalties 5/7 Fastbreak 3/3 Fastbreak 8/9 Breakthrough 0/2 Breakthrough 3/5 Long dist. 1/1 Long dist. 0/0

Shooting statistics

oncoming chancing							
Position	Goals	Sav.	Miss.	Post	Blk.	Total	%
Back (9m)	6	7	2	0	1	16	38
Line (6m)	6	1	0	1	0	8	75
Wing	0	1	1	1	0	3	0
7m penalties	2	1	0	0	0	3	67
Fastbreak	3	0	0	0	0	3	100
Breakthrough	0	2	0	0	0	2	0
Total	17	12	3	2	1	35	49



Super Globe Qatar (Doha)

Placement Match 5-8



Match Team Statistics Match No. 6

Sydney Uni 18 - 38 Taubate

(12 - 16) (6 - 22)

17.10.2018. 15:00 Attendance: 300 Duhail Sports Hall

Referees: Robert Schulze (GER) / Tobias Tonnies (GER)

Taubate

Igraei					Goa	ls / sh	ots					Atta	ck			Def.		P	ena	Ities	ТР
# Surname and name	S	Tot.	%	9m	6m	Wing	7m	FB	Brk.	LD	As.	E7	E2	TF	St.	C7	Blk	YC	2m	RC B	C 'P
1 SANTOS Maik											1										27:17
2 SOARES Andre	S	3/5	60	0/1		1/1	1/2	1/1						2					1		26:20
5 LOBATO Rafael		2/4	50			2/3	0/1							1		1			1		31:52
6 CANDIDO Lucas	S	5/6	83		1/1	3/4		1/1			1	1		3				1			31:31
7 SILVA André		5/6	83				4/4		1/2			1		1					1		22:39
8 BORGES Guilherme		1/1	100		1/1							1									18:53
9 CANETE Tomas		4/4	100	3/3					1/1												6:49
10 SANTOS Thiago		3/5	60	1/2				2/2	0/1		1	1									29:08
11 ANDRADE Cleber		1/3	33	0/1		1/1		0/1				1	1								29:54
21 CONCEIÇAO André Luiz																			1		10:36
23 QUOST Rodrigo	S	4/4	100		1/1	1/1		2/2						1	1						36:55
25 TEIXEIRA Vinicius	S	2/2	100		1/1			1/1							1	2		1			27:25
28 OLIVEIRA Guilherme		5/5	100	3/3	1/1			1/1			1			1							26:11
33 GAMA Guilherme	S	0/1	0	0/1										2							26:31
35 PERRELA Matheus	S	3/4	75	1/2	1/1				1/1			1							1		39:38
81 NASCIMENTO Luiz Ricardo	S																				28:21
Team / bench				•				•	•												
UKUPNO		38/50	76	8/13	6/6	8/10	5/7	8/9	3/5	0/0	4	6	1	11	2	3	0	2	5	0	0

Goalkeepers				Sa	ives / s	hots			
#. Surname and name	Tot.	%	9m	6m	Wing	7m	FB	Brk.	LD
1 SANTOS Maik	6/12	50	2/5	1/4	1/1	1/1		1/1	
81 NASCIMENTO Luiz Ricardo	6/17	35	5/8	0/3		0/2	0/3	1/1	
TOTAL	12/29	41	7/13	1/7	1/1	1/3	0/3	2/2	0/0

Coach: Marcus Oliveira

Number of attacks: 55, Efficiency: 69%, Average Duration: 29,9 seconds

Attack by type of defense

	Shots	9m	6m	Wing	TF	E7	E2
On def. 6-0	3/7	1/3	2/2	0/0	2	3	0
On def. 5-1	19/24	7/10	4/4	6/8	7	3	1
On def. 4-2	2/2	0/0	0/0	2/2	1	0	0
On def. 3-2-1	1/1	0/0	0/0	0/0	1	0	0
Fastbreak	8/9				0	0	0

Attack with goalkeeper out

		Atta	ick		R	eactio	n
	Att.	Eff.	Shots	TF	FB	LD	Tot.
GK out (7 on 6)	2	50%	1/1	1	0/0	0/0	0/0
GK out pl. minority	2	50%	1/1	0	0/0	0/0	0/0
GK in	51	71%	36/48	10	3/3	1/1	4/4

GK out attack is counted if one part or whole attack was GK out

Attack with player superiority/minority

		Atta	Reaction				
	Att.	Eff.	Shots	TF	FB	LD	Tot.
Superiority +2	1	100%	1/1	0	0/0	0/0	0/0
Superiority +1	9	89%	8/10	1	0/0	0/0	0/0
Normal	22	82%	18/23	2	0/0	0/0	0/0
Minority -1	6	33%	2/3	2	0/0	1/1	1/1

Player superiority counted at the end of attack (in case it changes during attack)

Defense by type

	Total	9m	6m	Wing	Stl.	C7	2m
Def. 6-0	10/27	5/15	5/7	0/3	1	2	3
Def. 5-1	1/1	1/1	0/0	0/0	1	1	1
Def. 4-2	1/1	0/0	1/1	0/0	0	0	1
Fastbreak	3/3				0	0	0

Defense with opponent goalkeeper out

		Atta	ick	Reaction			
	Att.	Eff.	Shots	TF	FB	LD	Tot.
GK out (7 on 6)	0	0%	0/0	0	0/0	0/0	0/0
GK out pl. super.	0	0%	0/0	0	0/0	0/0	0/0
GK in	56	32%	18/36	16	8/9	0/0	8/9

Defense with player superiority/minority

		Atta	ack		R	eactio	n
	Att.	Eff.	Shots	TF	FB	LD	Tot.
Minority -1	8	63%	5/5	3	0/0	0/0	0/0
Normal	22	18%	4/11	7	6/7	0/0	6/7
Superiority +1	8	38%	3/8	1	0/0	0/0	0/0



Super Globe

Qatar (Doha)

Placement Match 5-8



Match Team Statistics Match No. 6

Sydney Uni 18 - 38 Taubate

(12 - 16) (6 - 22)

17.10.2018. 15:00 Attendance: 300 **Duhail Sports Hall**

Referees: Robert Schulze (GER) / Tobias Tonnies (GER)

Shot distribution by player

<u> 2 A. S</u>	oares		 <u>5 R. L</u>	ol
		1/1	1/1	
1/1			1/1	
2 miss. 1	1/1 lob		1 post	

R. L	obato		 6 L. C	an
			3/3	
1/1		0/1		
1/1			0/1	
post			1/1 lob	

6 L. C	andido)	7
3/3			
0/1		1/1	
1/1 lob	•		

7 A. S	ilva		
		0/1	
1/1			
3/3		1/1	

8 G. Borges			
		1/1	

9 T. Canete			
	1/1		
1/1			
1/1		1/1	
			-

10 T. Santos			
		1/1	
2/3			
1 miss.		1	

11 C. Andrade			
0/1			
1 post 1	1 lob	-	

21 A. Conceiçao			

23 R. Quost			
1/1			
1/1		1/1	
1/1 lob			

25 V. Teixeira			
1/1		1/1	

	28 G. Oliveira			
1	1/1	1/1	2/2	
	1/1			

33 G. Gama			
		0/1	
·			

35 M. P	errela	
2/2		0/1
		1/1

6/6	2/2	3/5
6/7		1/3
9/11		7/7

² post 3 miss. 4/4 lob

Saves distribution goalkeepers

1 M. Santos									
2/4		0/1							
2/4	1/1	1/1							
0/1									

81 L. Nascimento									
0/3	1/1	3/5							
0/2									
1/3	0/1	1/3							

TOTAL								
2/7	1/1	3/6						
2/6	1/1	1/1						
1/4	0/1	1/3						

Shots by position

Fastbreak

Long dist.

Breakthrough

8/9

3/5

0/0

ATTACK DEFENSE 0/0 1/4 3/5 ! 5/9 3/4 0/2 3/3 7m penalties 5/7 7m penalties 2/3

Shooting statistics

Position	Goals	Sav.	Miss.	Post	Blk.	Total	%		
Back (9m)	8	4	1	0	0	13	62		
Line (6m)	6	0	0	0	0	6	100		
Wing	8	1	0	1	0	10	80		
7m penalties	5	1	1	0	0	7	71		
Fastbreak	8	0	0	1	0	9	89		
Breakthrough	3	1	1	0	0	5	60		
Total	38	7	3	2	0	50	76		

#	Jersey number	Tot.	Total shooting	6m	6m (line) shooting	9m	9m shooting	Wng	. Wing shooting	FB	Fastbreak sh.	7m	7m penalty sh.
Brk.	Breakthrough sh.	LD	Long distance sh.	As.	Assists	E 7	Eearned 7m pen.	TF	Technical Faults	St.	Steals	2m	2m punishments
C7.	Commited 7m	E2	Eearned 2m pun.	YC.	Yellow cards	RC	Red cards	вс	Blue cards	Blk.	Blocks	S	Starting Line-up

Fastbreak

Long dist.

Breakthrough

3/3

0/2

1/1