

IHF Trophy Youth Intercontinental Phase Priština (Kosovo)

Placement Match 5-6

Match Team Statistics Match No. 7

Paraguay 23 - 20 New Zealand

13.4.2019. 13:00 Attendance: 25 1st of October

Referees: Yu Liu (CHN) / Xiang Xu (CHN)

Paraguay

Players					Goa	ls / sh	ots					Atta	ck			Def.		F	ena	alties	;	TP
# Surname and name	S	Tot.	%	9m	6m	Wing	7m	FB	Brk.	LD	As.	E7	E2	TF	St.	C7	Blk	YC	2m	RC I	ВС	IP
3 CESPEDES ALVARENGA Sergio Antonio S	S	5/6	83	1/1		2/2	0/1	1/1	1/1		4			4	2							60:00
5 ZARATE MARTINEZ Enzo Dario	S																					14:00
6 PARZAJUK Christian																						
8 SALINAS RAMIREZ Walter Elian S	S	1/4	25	0/2					1/2		3			3		1	1					60:00
9 TALAVERA ORTIZ Santiago Damian S	S	4/8	50	1/4	2/3				1/1		3			1			1					59:53
10 MEZA ALMIRON Richard Alfonzo S	S	1/4	25	0/1		1/3							1	1	1	1						25:51
13 ZALAZAR ESPINOSA Jesus Higinio		1/1	100		1/1						2	1		1				1				1:21
14 GRECO CACERES Guillermo Ariel		5/11	45		2/2	2/8		1/1														48:34
15 MEDINA DELGADO Joaquin Sebastian		2/8	25		0/1	2/6		0/1						1								31:42
17 LLANES AQUINO Carlos Adrian	S	1/1	100		1/1									1				1				19:43
21 FIGUEROA SALINAS Gabriel Osmar S	S										1			2								60:00
22 ARANDA SOSA Lucas Sebastian																						
23 BENITEZ ZARZA Avilio Jose Maria		3/5	60		3/5									1		1			1			38:56
Team / bench		•				•		•						1								
UKUPNO	2	23/48	48	2/8	9/13	7/19	0/1	2/3	3/4	0/0	13	1	1	16	3	3	2	2	1	0	0	

Goalkeepers Saves / shots									
#. Surname and name	Tot.	%	9m	6m	Wing	7m	FB	Brk.	LD
21 FIGUEROA SALINAS Gabriel Osmar	9/29	31	6/12	0/4	1/1	0/3	0/2	2/7	
22 ARANDA SOSA Lucas Sebastian									
TOTAL	9/29	31	6/12	0/4	1/1	0/3	0/2	2/7	0/0

Coach: Carlos Javier Ramirez Villanueva

Number of attacks: 60, Efficiency: 38%, Average Duration: 30,6 seconds

Attack by type of defense

	Shots	9m	6m	Wing	TF	E 7	E2
On def. 6-0	12/30	0/3	6/9	3/14	13	0	0
On def. 5-1	6/9	2/4	1/2	3/3	1	0	0
On def. 3-3	3/5	0/1	2/2	1/2	2	1	1
Fastbreak	2/3				0	0	0

Attack with goalkeeper out

		Atta	Reaction					
	Att.	Eff.	Shots	TF	FB	LD	Tot.	
GK in	60	38%	23/48	16	2/2	0/0	2/2	
01/								

GK out attack is counted if one part or whole attack was GK out

Attack with player superiority/minority

		Atta	Reaction				
	Att.	Eff.	Shots	TF	FB	LD	Tot.
Superiority +1	3	100%	3/3	1	0/0	0/0	0/0
Normal	49	35%	17/38	14	2/2	0/0	2/2
Minority -1	2	50%	1/2	0	0/0	0/0	0/0

Player superiority counted at the end of attack (in case it changes during attack)

Defense by type

	Total	9m	6m	Wing	Stl.	C7	2m
Def. 6-0	6/12	3/7	2/3	0/0	1	1	1
Def. 5-1	8/19	3/12	2/2	0/1	2	1	0
Def. 4-2	1/1	0/0	0/0	0/0	0	0	0
Def. 3-3	0/0	0/0	0/0	0/0	0	1	0
Fastbreak	2/2				0	0	0

Defense with opponent goalkeeper out

	Attack				Reaction			
	Att.	Eff.	Shots	TF	FB	LD	Tot.	
GK in	59	34%	20/37	24	2/3	0/0	2/3	

Defense with player superiority/minority

		Atta	Reaction				
	Att.	Eff.	Shots	TF	FB	LD	Tot.
Minority -1	2	100%	2/2	0	0/0	0/0	0/0
Normal	47	34%	16/30	21	1/2	0/0	1/2
Superiority +1	3	0%	0/0	2	1/1	0/0	1/1

Jersey number Tot. Total shooting 6m (line) shooting 9m 9m shooting Wng. Wing shooting Fastbreak sh. 7m 7m penalty sh. Brk. Breakthrough sh. LD Long distance sh. As. Assists **E7** Eearned 7m pen. TF Technical Faults St. Steals 2m punishments Commited 7m Yellow cards Blocks Eearned 2m pun. Red cards Blue cards Starting Line-up



IHF Trophy Youth Intercontinental Phase Priština (Kosovo)

Placement Match 5-6

Match Team Statistics Match No. 7

Paraguay 23 - 20 New Zealand

13.4.2019. 13:00 Attendance: 25 1st of October

(14 - 9) (9 - 11)

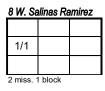
Referees: Yu Liu (CHN) / Xiang Xu (CHN)

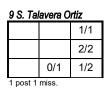
Shot distribution by player

3 S. Ce Alvaren		
1/1		
		1/1
1 micc 1	2/3 loh	

5 E. Zarate Martinez						







10 R. Meza Almiron					
		1/1			
		0/1			
2 miss.					

<u>13 J. Za</u>	13 J. Zalazar Espinosa						
1/1							

14 G. Greco Caceres								
1/1	1/1	0/1						
		0/2						

1/1	1/1	0/1
		0/2
2/2		1/2
2 miss.		

100.10	ouilla De	ngauo
		1/1
	0/1	
0/1		

1 post 3 miss. 1/1 lob

15 J. Medina Delgado

17 C. Llanes Aquino						
1/1						

23 A. Benitez Zarza								
		1/2						
	1/1	1/1						
1 miss.								

TOTAL								
2/2	1/1	3/4						
2/2	0/1	3/7						
3/4	1/2	4/6						
2 post 12 4/4 lob	2 miss. 1	block						

Saves distribution goalkeepers

21 G. Figueroa

Saiiiia	15	
2/8	1/4	0/3
2/4		1/1
2/3	0/3	1/3

22 L.	22 L. Aranda Sosa							

TOTAL									
2/8	1/4	0/3							
2/4		1/1							
2/3	0/3	1/3							

Shots by position

ATTACK DEFENSE 2/9 0/0 4/6 5/6 3/6 2/5 2/12 3/4 0/2 0/1 5/10 0/1

7m penalties	0/1	7m penalties	3/3
Fastbreak	2/3	Fastbreak	2/2
Breakthrough	3/4	Breakthrough	5/7
Long dist.	0/0	Long dist.	0/0

Shooting statistics

Position	Goals	Sav.	Miss.	Post	Blk.	Total	%	
Back (9m)	2	2	3	0	1	8	25	
Line (6m)	9	9 1 2 1 0		0	13	69		
Wing	7	7	6	5	1	0	19	37
7m penalties	0	0 0 1 0		0	0	1	0	
Fastbreak	2	1	0	0	0	3	67	
Breakthrough	3	0	1	0 0		4	75	
Total	23	10	12	2	1	48	48	



IHF Trophy Youth Intercontinental Phase Priština (Kosovo)

Placement Match 5-6

Match Team Statistics

Match No. 7

Paraguay 23 - 20 New Zealand

Attendance: 25

1st of October

13.4.2019. 13:00

Referees: Yu Liu (CHN) / Xiang Xu (CHN)

New Zealand

Players			Goals / shots				Attack			Def.			Penalties				TP					
# Surname and name	S	Tot.	%	9m	6m	Wing	7m	FB	Brk.	LD	As.	E7	E2	TF	St.	C7	Blk	YC	2m	RC B	С	IP
1 HILLS Stefanos																						
2 JARVIS Isaac	S													1							4	40:08
3 FLANAGAN Riley		0/1	0		0/1									2								8:51
4 SMITH William	S										1	1		2	1						;	30:44
8 IRELAND Paul	S	4/12	33	1/8	1/1			1/1	1/2		1			3					1		ţ	56:21
9 CHRISP Edmond		4/4	100		3/3				1/1					2							;	33:53
10 HAMILTON Angus														2							,	12:12
11 O CONNOR William	S													1							ļ	51:56
12 BALMER Nathan	S															1					(33:51
13 AIZPURU Miguel	S	0/1	0			0/1								3							(33:39
19 BROOKES Max	S	8/12	67	4/7			3/3	1/1	0/1			1		4	1		1				(60:00
23 GRAHAM- O CONNOR Lucas																					2	24:50
24 HAZELTON Angus		4/7	57	1/4					3/3		2	1	1	4							(33:35
34 BROWN Alex																						
Team / bench																						
UKUPNO		20/37	54	6/19	4/5	0/1	3/3	2/2	5/7	0/0	4	3	1	24	2	1	1	0	1	0	0	

Goalkeepe	ers			Sa	aves / s	hots			
#. Surname and nam	e Tot.	%	9m	6m	Wing	7m	FB	Brk.	LD
1 HILLS Stefanos									
11 O CONNOR William	n 10/33	30	2/4	1/10	6/13		1/3	0/3	
34 BROWN Alex									
TOTAL	10/33	30	2/4	1/10	6/13	0/0	1/3	0/3	0/0

Coach: Tim Rayner

Number of attacks: 59, Efficiency: 34%, Average Duration: 29,9 seconds

Attack by type of defense

	Shots	9m	6m	Wing	TF	E7	E2
On def. 6-0	6/12	3/7	2/3	0/0	6	1	1
On def. 5-1	8/19	3/12	2/2	0/1	16	1	0
On def. 4-2	1/1	0/0	0/0	0/0	1	0	0
On def. 3-3	0/0	0/0	0/0	0/0	1	1	0
Fastbreak	2/2				0	0	0

Attack with goalkeeper out

	Attack				Reaction		
	Att. Eff. Shots TF				FB	LD	Tot.
GK in	59	34%	20/37	24	2/3	0/0	2/3

GK out attack is counted if one part or whole attack was GK out

Attack with player superiority/minority

	Attack				Reaction		
	Att.	Eff.	Shots	TF	FB	LD	Tot.
Superiority +1	2	100%	2/2	0	0/0	0/0	0/0
Normal	47	34%	16/30	21	1/2	0/0	1/2
Minority -1	3	0%	0/0	2	1/1	0/0	1/1

Player superiority counted at the end of attack (in case it changes during attack)

Defense by type

	Total	9m	6m	Wing	Stl.	C7	2m
Def. 6-0	12/30	0/3	6/9	3/14	0	0	0
Def. 5-1	6/9	2/4	1/2	3/3	2	0	0
Def. 3-3	3/5	0/1	2/2	1/2	0	1	1
Fastbreak	2/3				0	0	0

Defense with opponent goalkeeper out

	Attack				Reaction		
	Att.	Eff.	Shots	TF	FB	LD	Tot.
GK in	60	38%	23/48	16	2/2	0/0	2/2

Defense with player superiority/minority

	Attack				Reaction			
	Att.	Eff.	Shots	TF	FB	LD	Tot.	
Minority -1	3	100%	3/3	1	0/0	0/0	0/0	
Normal	49	35%	17/38	14	2/2	0/0	2/2	
Superiority +1	2	50%	1/2	0	0/0	0/0	0/0	



IHF Trophy Youth Intercontinental Phase Priština (Kosovo)

Placement Match 5-6

Match Team Statistics Match No. 7

Paraguay 23 - 20 New Zealand

(14 - 9) (9 - 11)

13.4.2019. 13:00 Attendance: 25

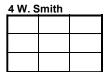
1st of October

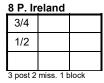
Referees: Yu Liu (CHN) / Xiang Xu (CHN)

Shot distribution by player

<u>2 I. Ja</u>	rvis		3 R. Fla
			1 miss.

3 R. Flanagan					
1 mico	•				



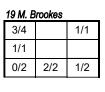


9 E. Chrisp					
	2/2				
1/1	1/1				

10 A. Hamilton						

 12 11.	Daillie	

13 M. Aizpuru				
	0/1			



23 L. Graham- O Connor			

24 A. Hazelton				
	1/1	2/2		
0/1		0/1		
		1/1		
1 block				

TOTAL				
6/8	3/4	3/3		
2/4		0/1		
1/3 3/3 2/3				
3 nost 3 miss 2 block				

Saves distribution goalkeepers

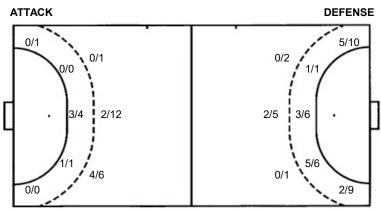
1 S. Hills				

11 W. O Connor					
0/2	0/1	1/4			
0/2	1/1	4/7			
1/4	1/2	2/6			

34 A. Brown				

TOTAL				
0/2	0/1	1/4		
0/2	1/1	4/7		
1/4	1/2	2/6		

Shots by position



7m penalties	3/3
Fastbreak	2/2
Breakthrough	5/7
Long dist.	0/0

7m penalties	0/1
Fastbreak	2/3
Breakthrough	3/4
Long dist.	0/0

Shooting statistics

Position	Goals	Sav.	Miss.	Post	Blk.	Total	%
Back (9m)	6	6	2	3	2	19	32
Line (6m)	4	0	1	0	0	5	80
Wing	0	1	0	0	0	1	0
7m penalties	3	0	0	0	0	3	100
Fastbreak	2	0	0	0	0	2	100
Breakthrough	5	2	0	0	0	7	71
Total	20	9	3	3	2	37	54