

IHF Trophy Youth Intercontinental Phase Priština (Kosovo)

Match Team Statistics

Match No. 1

New Zealand 10 - 37 Canada

(4 - 20) (6 - 17)

10.4.2019. 14:00 Attendance: 50

1st of October

Referees: Kedis Moustafa Shawky (EGY) / Mohamed Adel Mahmoud Moussa (EGY)

New Zealand

Players					Goa	ıls / sh	ots					Atta				Def.				Ities		TP
# Surname and name	S	Tot.	%	9m	6m	Wing	7m	FB	Brk.	LD	As.	E7	E2	TF	St.	C7	Blk	YC	2m	RC E	С	IP
1 HILLS Stefanos														1								7:54
2 JARVIS Isaac	S	0/2	0	0/2										5		1	1	1	1			54:21
3 FLANAGAN Riley																1						22:12
4 SMITH William	S	0/3	0	0/1	0/1	0/1								1								22:43
8 IRELAND Paul	S	4/14	29	3/12			1/1		0/1		1			4					1			58:20
9 CHRISP Edmond		0/1	0		0/1												1					33:26
11 O CONNOR William	S																				Π.	46:51
12 BALMER Nathan	S	0/2	0	0/1					0/1													20:53
13 AIZPURU Miguel	S	3/7	43	1/3		1/3		1/1								2		1	2			60:00
19 BROOKES Max	S	3/10	30	1/8			2/2					1	2	6		1	1		2			36:12
23 GRAHAM- O CONNOR Lucas		0/1	0			0/1								3								31:05
24 HAZELTON Angus		0/2	0	0/2								1	1	2		1						20:56
34 BROWN Alex																						5:07
Team / bench														1								
UKUPNO		10/42	24	5/29	0/2	1/5	3/3	1/1	0/2	0/0	1	2	3	23	0	6	3	2	6	0	0	

	Goalkeepers				Sa	ives / s	hots			
#.	Surname and name	Tot.	%	9m	6m	Wing	7m	FB	Brk.	LD
1	HILLS Stefanos	2/5	40	1/1	0/1	1/1		0/1	0/1	
11	O CONNOR William	12/40	30	6/9	2/9	3/7	1/4	0/4	0/7	
34	BROWN Alex	0/6	0	0/1		0/1	0/1	0/3		
	TOTAL	14/51	27	7/11	2/10	4/9	1/5	0/8	0/8	0/0

Coach: Tim Rayner

Number of attacks: 66, Efficiency: 15%, Average Duration: 31,3 seconds

Attack by type of defense

	Shots	9m	6m	Wing	TF	E7	E2
On def. 6-0	5/35	4/27	0/1	1/5	20	1	2
On def. 5-1	1/3	1/2	0/1	0/0	3	1	1
Fastbreak	1/1				0	0	0

Attack with goalkeeper out

	Attack				Reaction			
	Att.	Eff.	Shots	TF	FB	LD	Tot.	
GK in	66	15%	10/42	23	8/9	0/0	8/9	

GK out attack is counted if one part or whole attack was GK out

Attack with player superiority/minority

		Attack					n
	Att.	Eff.	Shots	TF	FB	LD	Tot.
Superiority +1	9	22%	2/5	4	0/0	0/0	0/0
Normal	42	17%	7/29	13	4/5	0/0	4/5
Minority -1	8	0%	0/4	3	3/3	0/0	3/3
Minority -2	2	0%	0/2	0	1/1	0/0	1/1

Player superiority counted at the end of attack (in case it changes during attack)

Defense by type

	Total	9m	6m	Wing	Stl.	C7	2m
Def. 6-0	14/23	3/10	5/6	3/4	0	3	4
Def. 5-1	11/25	1/7	3/7	2/5	0	3	2
Fastbreak	8/9				0	0	0

Defense with opponent goalkeeper out

		Atta	ack		Reaction			
	Att.	Eff.	Shots	TF	FB	LD	Tot.	
GK in	65	57%	37/63	7	1/1	0/0	1/1	

Defense with player superiority/minority

20101100 111111 p.	Ĺ	Atta	Reaction				
	Att.	Eff.	Shots	TF	FB	LD	Tot.
Minority -2	2	100%	2/2	0	0/0	0/0	0/0
Minority -1	9	100%	9/11	0	0/0	0/0	0/0
Normal	43	51%	22/39	7	1/1	0/0	1/1
Superiority +1	7	14%	1/7	0	0/0	0/0	0/0

Jersey number Tot. Total shooting 6m (line) shooting 9m 9m shooting Wng. Wing shooting FB Fastbreak sh. 7m 7m penalty sh. Brk. Breakthrough sh. LD Long distance sh. As. Assists **E7** Eearned 7m pen. TF Technical Faults St. Steals 2m punishments C7. Committed 7m Yellow cards Blocks Eearned 2m pun. Red cards Blue cards Starting Line-up



IHF Trophy Youth Intercontinental Phase Priština (Kosovo)

Match Team Statistics Match No. 1

New Zealand 10 - 37 Canada

(4 - 20) (6 - 17)

10.4.2019. 14:00 Attendance: 50

1st of October

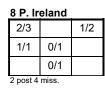
Referees: Kedis Moustafa Shawky (EGY) / Mohamed Adel Mahmoud Moussa (EGY)

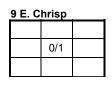
Shot distribution by player

2 I. Ja	rvis	
	0/1	
1 miss.		

3 R. Flanagan							

4 W. Smith								
	0/1							
		0/1						
1 post								

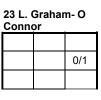




12 N. Balmer							
	0/1						
1 miss.		-					

13 M.	Aizpur	u
	0/1	
1/1		0/1
1/1	0/1	
1 miss. 1	1/1 lob	

19 M.	Brook	es
		0/1
	0/1	
2/4		1/2
1 miss. 1	1 block	



24 A. Hazelton										
	0/1									
1 block		•								

TOTA	L	
2/3	0/1	1/3
2/2	0/7	0/2
3/5	0/2	1/3
3 post 8 lob	miss. 2 b	lock 1/1

Saves distribution goalkeepers

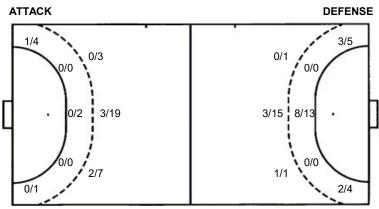
1 S. H	ills	
		0/1
0/1		1/1
1/2		

11 W. O Connor												
	2/5											
4/4	0/7											
4/4	1/5											
	4/4											

34 A.	34 A. Brown											
0/1		0/1										
0/2	0/1	0/1										

TOTA	L	
1/4		2/6
0/3	4/4	1/9
1/14	4/5	1/6

Shots by position



7m penalties 3/3 7m penalties 4/6 Fastbreak 1/1 Fastbreak 8/9 Breakthrough 0/2 Breakthrough 8/9 Long dist. 0/0 Long dist. 0/0

Shooting statistics

Position	Goals	Sav.	Miss.	Post	Blk.	Total	%
Back (9m)	5	12	8	2	2	29	17
Line (6m)	0	2	0	0	0	2	0
Wing	1	4	0	0	0	5	20
7m penalties	3	0	0	0	0	3	100
Fastbreak	1	0	0	0	0	1	100
Breakthrough	0	1	0	1	0	2	0
Total	10	19	8	3	2	42	24



IHF Trophy Youth Intercontinental Phase Priština (Kosovo)

Match Team Statistics Match No. 1

New Zealand 10 - 37 Canada

(4 - 20) (6 - 17)

10.4.2019. 14:00 Attendance: 50

1st of October

Referees: Kedis Moustafa Shawky (EGY) / Mohamed Adel Mahmoud Moussa (EGY)

Canada

Players					Goa	ıls / sh	ots					Atta	ck			Def.		F	ena	Ilties	,	TP
# Surname and name	S	Tot.	%	9m	6m	Wing	7m	FB	Brk.	LD	As.	E7	E2	TF	St.	C7	Blk	YC	2m	RC I	ВС	IP
1 HOLLOWAY Blaise MW	S																					31:54
2 EMEU NGALEU Kevin	S	5/10	50		4/7		0/1		1/2		1	1					1					22:34
4 BARRI Mamadu Guennady	S	9/15	60	2/7			0/1	3/3	4/4		1	1	2	3					1			54:09
6 OUALLOUCHE Zachary	S	2/5	40	0/2	0/1	1/1	1/1				1	1	1			1	1		2			35:08
7 REINHARDT Russel Cole		3/5	60	0/2				1/1	2/2		4											25:29
9 CLOUTIER-VILHUBER Jeremie		0/2	0			0/2																28:06
12 LEROY Elliot																						28:06
13 OPGENORTH Braedan Milton		2/3	67		1/1	1/2																13:00
17 AUDA Mohamed		2/2	100				2/2				2	1		1								38:50
19 GASPARD Cazy De Dudley	S	6/9	67	2/5			1/1	2/2	1/1		1			1								39:00
20 BARANYK Caleb Benjamin	S	2/3	67			2/3								1								24:20
22 LABERGE FALEIROS Victor		5/7	71		3/4	1/1		1/2			2					1			1			34:46
23 HOWDEN Jackson WG	S	1/2	50	0/1				1/1			1			1								30:40
29 POULIN Jean-Federic												2	2									13:58
Team / bench					•																	
UKUPNO		37/63	59	4/17	8/13	5/9	4/6	8/9	8/9	0/0	13	6	5	7	0	2	2	0	4	0	0	

	Goalkeepers	Saves / shots									
#.	Surname and name	Tot.	%	9m	6m	Wing	7m	FB	Brk.	LD	
1	HOLLOWAY Blaise MW	11/15	73	4/6	2/2	4/4	0/2		1/1		
12	LEROY Elliot	8/14	57	8/11		0/1	0/1	0/1			
	TOTAL	19/29	66	12/17	2/2	4/5	0/3	0/1	1/1	0/0	

Coach: Ludovic Roucoulet

Number of attacks: 65, Efficiency: 57%, Average Duration: 23,3 seconds

Attack by type of defense

	Shots	9m	6m	Wing	TF	E7	E2
On def. 6-0	14/23	3/10	5/6	3/4	4	3	3
On def. 5-1	11/25	1/7	3/7	2/5	3	3	2
Fastbreak	8/9				0	0	0

Attack with goalkeeper out

	Attack				Reaction		
	Att.	Eff.	Shots	TF	FB	LD	Tot.
GK in	65	57%	37/63	7	1/1	0/0	1/1

GK out attack is counted if one part or whole attack was GK out

Attack with player superiority/minority

	Attack			Reaction			
	Att.	Eff.	Shots	TF	FB	LD	Tot.
Superiority +2	2	100%	2/2	0	0/0	0/0	0/0
Superiority +1	9	100%	9/11	0	0/0	0/0	0/0
Normal	43	51%	22/39	7	1/1	0/0	1/1
Minority -1	7	14%	1/7	0	0/0	0/0	0/0

Player superiority counted at the end of attack (in case it changes during attack)

Defense by type

	Total	9m	6m	Wing	Stl.	C7	2m
Def. 6-0	5/35	4/27	0/1	1/5	0	1	3
Def. 5-1	1/3	1/2	0/1	0/0	0	1	1
Fastbreak	1/1				0	0	0

Defense with opponent goalkeeper out

	Attack			Reaction			
	Att.	Eff.	Shots	TF	FB	LD	Tot.
GK in	66	15%	10/42	23	8/9	0/0	8/9

Defense with player superiority/minority

		Attack			Reaction		
	Att.	Eff.	Shots	TF	FB	LD	Tot.
Minority -1	9	22%	2/5	4	0/0	0/0	0/0
Normal	42	17%	7/29	13	4/5	0/0	4/5
Superiority +1	8	0%	0/4	3	3/3	0/0	3/3
Superiority +2	2	0%	0/2	0	1/1	0/0	1/1

Jersey number Tot. Total shooting 6m (line) shooting 9m 9m shooting Wng. Wing shooting FΒ Fastbreak sh. 7m 7m penalty sh. Brk. Breakthrough sh. LD Long distance sh. As. Assists **E7** Eearned 7m pen. TF Technical Faults St. Steals 2m punishments Yellow ca Blocks Commited 7m Eearned 2m pun. Red cards Blue cards Starting Line-up



IHF Trophy Youth Intercontinental Phase Priština (Kosovo)

Match Team Statistics Match No. 1

New Zealand 10 - 37 Canada

(4 - 20) (6 - 17)

10.4.2019. 14:00 Attendance: 50

1st of October

Referees: Kedis Moustafa Shawky (EGY) / Mohamed Adel Mahmoud Moussa (EGY)

Shot distribution by player

2 K. Emeu Ngaleu					
2/2					
1/1	0/1	2/2			
2 post 2 miss.					

4 M. Barri					
		2/3			
1/1	0/1	2/2			
4/4					
2 miss. 2 block					

6 Z. Ouallouche			
	0/1		
2/3	0/1		

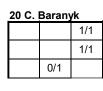
7 R. Reinhardt				
1/1		1/1		
		1/1		
1 miss. 1 block				

9 J. Cloutier-Vilhuber				
		0/1		
		0/1		

13 B. Opgenorth				
1/1		1/2		
-				

17 M. Auda				
		1/1		
1/1				

19 C. Gaspard				
0/1				
		1/1		
2/2	1/2	2/2		
1 post				





23 J. Howden				
		1/1		
	0/1			

29 J. Poulin			

TOTAL				
3/4		4/6		
3/3	0/4	8/9		
13/14	1/5	5/6		
4 post 5 miss. 3 block				

Saves distribution goalkeepers

1 B. Holloway

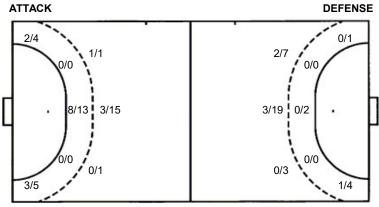
0/1	1/1	1/1
0/2	4/4	2/2
1/2		2/2

12 E. I		
1/2		1/2
	3/3	
1/3	2/2	0/1

TOTAL				
1/3	1/1	2/3		
0/2	7/7	2/2		
2/5	2/2	2/3		

Shots by position

ATTACK



7m penalties	4/6	7m penalties	3/3
Fastbreak	8/9	Fastbreak	1/1
Breakthrough	8/9	Breakthrough	0/2
Long dist.	0/0	Long dist.	0/0

Shooting statistics

Position	Goals	Sav.	Miss.	Post	Blk.	Total	%
Back (9m)	4	7	2	1	3	17	24
Line (6m)	8	2	2	1	0	13	62
Wing	5	4	0	0	0	9	56
7m penalties	4	1	1	0	0	6	67
Fastbreak	8	0	0	1	0	9	89
Breakthrough	8	0	0	1	0	9	89
Total	37	14	5	4	3	63	59

Assists

Yellow cards