

Final

Match Team Statistics

Match No. 11

Chinese Taipei 27 - 26 Nigeria (14 - 11) (13 - 15)

14.4.2019. 16:00 Attendance: 400

Palace of Youth and Sports

Referees: Thiago Da Silva (BRA) / Daniel Magalhaes (BRA)

Chinese Taipei

Players					Goa	als / sh	ots					Atta	ck			Def.		F	ena	Ities	ТР
# Surname and name	S	Tot.	%	9m	6m	Wing	7m	FB	Brk.	LD	As.	E7	E2	TF	St.	C7	Blk	YC	2m	RC B	; 'P
1 CHANG Tsai Chih	S										2			2							60:00
2 HSIEH Yen Po	S	1/4	25	1/1	0/1				0/2		2										7:54
8 TSENG Wei Hsiang	S	1/3	33	0/1				1/1	0/1		1			3	1						5:15
18 JOU Hung Wei		2/3	67			2/3															
23 WANG Hsiang Feng	S	2/2	100					1/1	1/1					1							8:22
25 FANG Bai Hong		1/1	100					1/1				1	2			1		1	2		49:07
27 HSU Feng Yuan		3/5	60			1/2		2/3			1	1		1	1				1		7:29
35 CHIU Chieng En																					
36 CHANG Kai Hsiang	S	2/3	67		0/1	2/2								2							60:00
44 LIN Yen Ting	S	10/12	83		1/1	3/4	5/5	1/1		0/1	2	1		2		1					60:00
47 YANG Lin Shao Yan	S	4/5	80	2/2		0/1		2/2			1	2	1	4		1		1			60:00
55 CHIU Pin Sheng		0/1	0					0/1					1			1					51:38
66 YANG Jiun Shiang		0/2	0			0/1			0/1				2	2							2:59
69 CHAO Bo Yen		1/2	50	0/1				1/1			1		2	3	2				1		47:16
Team / bench																					
UKUPNO		27/43	63	3/5	1/3	8/13	5/5	9/11	1/5	0/1	10	5	8	20	4	4	0	2	4	0)

Goalkeepers Saves / shots										
#.	Surname and name	Tot.	%	9m	6m	Wing	7m	FB	Brk.	LD
1	CHANG Tsai Chih	12/29	41	6/13	2/7	2/3	1/3	1/2	0/1	
35	CHIU Chieng En	0/9	0	0/3	0/4		0/1	0/1		
	TOTAL	12/38	32	6/16	2/11	2/3	1/4	1/3	0/1	0/0

Coach: Chun Yu Li

Number of attacks: 59, Efficiency: 46%, Average Duration: 32,0 seconds

Attack by type of defense

	Shots	9m	6m	Wing	TF	E7	E2
On def. 6-0	2/2	2/2	0/0	0/0	2	0	0
On def. 5-1	1/4	0/0	0/0	1/2	1	0	0
On def. 4-2	2/5	0/1	1/1	0/1	1	0	0
On def. 3-2-1	1/3	1/1	0/0	0/1	3	1	1
On def. 3-3	7/12	0/1	0/2	7/9	13	4	7
Fastbreak	9/11				0	0	0

Attack with goalkeeper out

		Reaction					
	Att.	Eff.	Shots	TF	FB	LD	Tot.
GK in	59	46%	27/43	20	2/3	0/0	2/3

GK out attack is counted if one part or whole attack was GK out

Attack with player superiority/minority

		Atta	Reaction				
	Att.	Eff.	Shots	TF	FB	LD	Tot.
Superiority +1	18	61%	11/17	4	0/0	0/0	0/0
Normal	30	40%	12/18	12	1/2	0/0	1/2
Minority -1	5	40%	2/3	3	1/1	0/0	1/1

Player superiority counted at the end of attack (in case it changes during attack)

Defense by type

	Total	9m	6m	Wing	Stl.	C7	2m
Def. 5-1	2/4	1/2	1/1	0/1	1	0	1
Def. 4-2	1/2	0/0	1/1	0/1	0	0	1
Def. 3-3	18/27	9/15	7/9	1/2	3	4	2
Fastbreak	2/3				0	0	0

Defense with opponent goalkeeper out

		Atta	Reaction				
	Att.	Eff.	Shots	TF	FB	LD	Tot.
GK in	59	44%	26/40	25	9/11	0/1	9/12

Defense with player superiority/minority

		Atta	Reaction				
	Att.	Eff.	Shots	TF	FB	LD	Tot.
Minority -1	6	50%	3/4	2	1/1	0/0	1/1
Normal	29	55%	16/26	8	5/5	0/0	5/5
Superiority +1	18	28%	5/7	12	2/4	0/1	2/5



Final

Match Team Statistics Match No. 11

Chinese Taipei 27 - 26 Nigeria

14.4.2019. 16:00 Attendance: 400

Palace of Youth and Sports

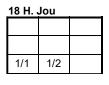
(14 - 11) (13 - 15)

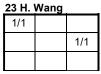
Referees: Thiago Da Silva (BRA) / Daniel Magalhaes (BRA)

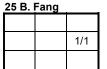
Shot distribution by player

2 Y. Hsieh							
1/1	0/1	0/1					
1 miss.							

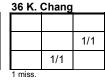
8 W. Tseng								
0/1								
1 post 1/	1 lob							



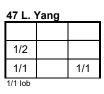


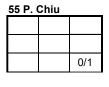


27 F. Hsu								
0/1		1/2						
1/1		1/1						



44 Y. Lin									
	3/3								
2/2	1/2	2/2							
1/1		1/1							
1 post									







69 B.	Chao	
1/1		
1 post		

TOTA	TOTAL										
2/2	3/3										
3/7	1/2	6/7									
5/5	2/4	3/5									
3 post 3	miss. 2/2	lob									

Saves distribution goalkeepers

1 T. C	Chang 2/4 0/2								
0/1	2/4	0/2							
3/7		3/7							
2/3	2/3	0/2							

35 C.	Chiu	
0/1	0/1	0/2
0/1		
0/3		0/1

TOTA	L	
0/2	2/5	0/4
3/8		3/7
2/6	2/3	0/3

Shots by position

ATTACK DEFENSE 4/7 0/1 1/1 0/1 3/5 8/12 4/4 1/1 1/1 1/1 2/4 2/2 7m penalties 5/5 7m penalties 3/4

Shooting statistics

Position	Goals	Sav.	Miss.	Post	Blk.	Total	%
Back (9m)	3	0	0	2	0	5	60
Line (6m)	1	0	2	0	0	3	33
Wing	8	3	1	1	0	13	62
7m penalties	5	0	0	0	0	5	100
Fastbreak	9	2	0	0	0	11	82
Breakthrough	1	4	0	0	0	5	20
Total	27	9	3	3	0	42	64

Fastbreak

Long dist.

Breakthrough

9/11

1/5

0/1

2/3

1/1

0/0

Fastbreak

Long dist.

Breakthrough



Final

Match Team Statistics

Match No. 11

Chinese Taipei 27 - 26 Nigeria (14 - 11) (13 - 15)

14.4.2019. 16:00 Attendance: 400

Palace of Youth and Sports

Referees: Thiago Da Silva (BRA) / Daniel Magalhaes (BRA)

Nigeria

Players					Goa	als / sh	ots					Atta				Def.		-		lties	ТР
# Surname and name	S	Tot.	%	9m	6m	Wing	7m	FB	Brk.	LD	As.	E7	E2	TF	St.	C7	Blk	YC	2m	RC BC	;
2 YUSUF Faruk		12/18	67	8/12	3/4	0/1			1/1		1	1	2	5							49:29
3 SALAMI Hakeem Damilare	S	3/6	50	0/1	1/1	1/1	1/2	0/1			1	1		6	1	1			1		15:30
4 MUHAMMED Bello	S														1	1			2		11:26
6 EKPODIO Ebinatei Kiripoimini		3/3	100	1/1	1/1			1/1				1		1		2					48:12
7 SALIM Salim Ahmed		0/1	0		0/1									1							0:08
8 ADELAKUN Adeshola Samson		0/1	0			0/1															3:58
10 DIKKO Ibrahim	S	4/5	80	1/2			2/2	1/1			1	1	2	10	3				2		59:52
12 DAUDA Abubakar																					43:46
13 SAHEED Shittu Olaitan	S																				7:39
14 YUSHA U Anas																			1		
15 ABDULAZEEZ Abdulrahman	S	2/3	67	0/1	2/2									2	1			1	1		60:00
16 OKWOR Obinna	S																				60:00
18 YAHAYA Ismaila	S	2/3	67		2/2	0/1													1		60:00
20 BATURE Sanni Mohamed																					
Team / bench																					
UKUPNO		26/40	65	10/17	9/11	1/4	3/4	2/3	1/1	0/0	3	4	4	25	6	4	0	1	8	0 ()

	Goalkeepers				Sa	ives / s	hots			
#.	Surname and name	Tot.	%	9m	6m	Wing	7m	FB	Brk.	ΓD
16	OKWOR Obinna	10/36	28	0/3	0/1	3/11	0/4	2/11	4/5	1/1
20	BATURE Sanni Mohamed	0/1	0				0/1			
	TOTAL	10/37	27	0/3	0/1	3/11	0/5	3/11	4/5	1/1

Coach: Emeka Joseph Nnanami

Number of attacks: 59, Efficiency: 44%, Average Duration: 28,8 seconds

Attack by type of defense

	Shots	9m	6m	Wing	TF	E 7	E2
On def. 5-1	2/4	1/2	1/1	0/1	2	0	1
On def. 4-2	1/2	0/0	1/1	0/1	0	0	1
On def. 3-2-1	0/0	0/0	0/0	0/0	1	0	0
On def. 3-3	18/27	9/15	7/9	1/2	22	4	2
Fastbreak	2/3				0	0	0

Attack with goalkeeper out

		Atta	ick		Reaction				
	Att.	Eff.	Shots	TF	FB	FB LD			
GK in	59	44%	26/40	25	9/11	0/1	9/12		

GK out attack is counted if one part or whole attack was GK out

Attack with player superiority/minority

		Atta	ack		Reaction				
	Att.	Eff.	Shots	TF	FB	LD	Tot.		
Superiority +1	6	50%	3/4	2	1/1	0/0	1/1		
Normal	29	55%	16/26	8	5/5	0/0	5/5		
Minority -1	18	28%	5/7	12	2/4	0/1	2/5		

Player superiority counted at the end of attack (in case it changes during attack)

Defense by type

	Total	9m	6m	Wing	Stl.	C7	2m
Def. 6-0	2/2	2/2	0/0	0/0	0	0	0
Def. 5-1	1/4	0/0	0/0	1/2	0	0	0
Def. 4-2	2/5	0/1	1/1	0/1	1	0	0
Def. 3-2-1	1/3	1/1	0/0	0/1	0	1	1
Def. 3-3	7/12	0/1	0/2	7/9	5	3	7
Fastbreak	9/11				0	0	0

Defense with opponent goalkeeper out

		Atta	ack		R	eactio	n
	Att.	Eff.	Shots	TF	FB	LD	Tot.
GK in	59	46%	27/43	20	2/3	0/0	2/3

Defense with player superiority/minority

	Attack			Reaction			
	Att.	Eff.	Shots	TF	FB	LD	Tot.
Minority -1	18	61%	11/17	4	0/0	0/0	0/0
Normal	30	40%	12/18	12	1/2	0/0	1/2
Superiority +1	5	40%	2/3	3	1/1	0/0	1/1



Final

Match Team Statistics Match No. 11

Chinese Taipei 27 - 26 Nigeria

14.4.2019. 16:00 Attendance: 400

(14 - 11) (13 - 15)

Palace of Youth and Sports

Referees: Thiago Da Silva (BRA) / Daniel Magalhaes (BRA)

Shot distribution by player

2 F. Y	usuf	
1/1	2/2	1/1
3/5		3/4
1/2	0/1	1/1
1 miss.	•	

3 H. Salami			
1/1	0/1		
1/2			
	0/1	1/1	

4 B. Muhammed			

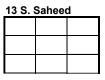
6 E. E	6 E. Ekpodio			
	1/1	1/1		
1/1				

7 S. Salim		
	0/1	

8 A. Adelakun		
1 miss		

10 I. Dikko				
		1/1		
1/1		1/2		
1/1				

12 A. Dauda			



14 A. Yusha U		

15 A. Abdulazeez			
		1/1	
1/2			

18 I. Yahaya				
			0/1	
		1/1	1/1	

TOTAL				
2/2	3/5	4/4		
5/8		4/7		
4/6	1/3	3/3		
2 miss				

Saves distribution goalkeepers

16 O. Okwor				
0/2	0/3			
4/6	1/2	1/7		
0/5	2/4	2/5		

20 S. Bature				
0/1				

TOTAL				
0/2	0/3			
4/7	1/2	1/7		
0/5	2/4	2/5		

Shots by position

ATTACK DEFENSE 1/1 8/12 1/3 0/1 1/1 1/2 7m penalties 5/5 7m penalties 3/4 Fastbreak 2/3 Fastbreak 9/11

Shooting statistics

Position	Goals	Sav.	Miss.	Post	Blk.	Total	%
Back (9m)	10	6	1	0	0	17	59
Line (6m)	9	2	0	0	0	11	82
Wing	1	2	1	0	0	4	25
7m penalties	3	1	0	0	0	4	75
Fastbreak	2	1	0	0	0	3	67
Breakthrough	1	0	0	0	0	1	100
Total	26	12	2	0	0	40	65

Breakthrough

Long dist.

1/1

0/0

Breakthrough

Long dist.

1/5

0/1